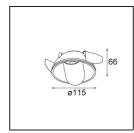


Pate
Customer
Project
уре

Hollow Recessed Trimless Adjustable 115 1x LED 3000K Medium DE Black Structure - Black Structure



Hollow proposes direct light when open and indirect light when closed. But where does the light come from? Lit or dark, there and not there. A symphony of opposites, Hollow is a downlighter that works with you. Adjustable and versatile. For spaces that welcome intrigue and personality.





Specifications

Material	12170156		
Light Source Type	LED		
LED Type	BRIDGELUX V6 HD G7		
LED technology	LED COB		
CRI	Min. 90		
Colour Temperature	3000K		
Lifetime	L80B10 @	50,000 Hours	
Lamp Included	Yes		
Number of Light Sources	1		
CIE flux code	92 99 100 100 48		
Binning (SDCM)	2		
Optic	Lens		
Measured beam angle (°)	21.3		
Input Voltage	Constant Current Driver Required		
Electrical Class	III		
IP Rating	20		
Glow wire rating (°C)	960		
Indoor/Outdoor	Indoor		
Application	Ceiling, Wall		
Mounting	Recessed		
Cut-out size (mm)	ø146		
Mounting depth (mm)	70.0		
Adjustability	H 360° V 90°		
Distance to Lighted Object (m)	0,1		
Primary Colour & Primary Finish	Black, Structure		
Secondary Colour & Secondary Finish	Black, Structure		
Gross weight (g)	335.0		
Drive current (mA)	350	500	
Min. forward voltage (Vf)	14,8	15,2	
Max. forward voltage (Vf)	18,0	18,6	
Connected load (W)	5,7	8,5	
Luminous flux per lamp (lm)	351	474	
Efficacy (Im/W)	62	56	
Glare rating	13	14	



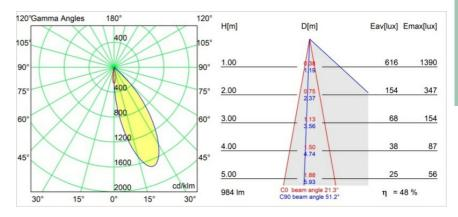


TM30 & CRI diagram



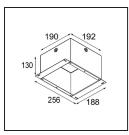


Light distribution & beam diagram

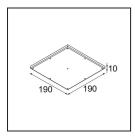




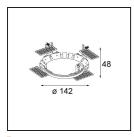
Installation Accessories



10889830 Installation Housing 192x190x130



12292830 Gypsum Fibreboard 190x190



14204030 Ring Recessed Trimless 146 1x

Choose a required accessory