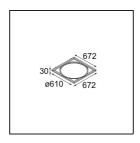


Pate
Customer
Project
уре

Geometry Suspended Adjustable 672x672 1x LED 3000K DE White Structure - White Structure



Geometry is a pendant luminaire that offers general lighting. Its light panel can pivot 360° around an axis, hidden by a frame that's either circular or square. The beauty of this full rotation is that you can go from direct to indirect light in one single flip. A rectangular frame holding two panels will please those who long for twinning with light. Enjoy the impossible lightness of Geometry!



Specifications



Specifications	
Material	13750109
Light Source Type	LED
LED Type	GEOMETRY 24V LED DISC
LED technology	LED flexible PCB
CRI	Min. 90
Colour Temperature	3000K
Lifetime	L80B10 @50,000 Hours
Number of Light Sources	1
CIE flux code	47 79 95 100 100
Binning (SDCM)	3
Light Direction	Up, Down
Optic	Optic foil
Measured beam angle (°)	112.0
Input Voltage	24Vdc
Electrical Class	III
IP Rating	20
Glow wire rating (°C)	650
Indoor/Outdoor	Indoor
Application	Ceiling
Mounting	Suspended
Distance to Lighted Object (m)	0,1
Primary Colour & Primary Finish	White, Structure
Secondary Colour & Secondary Finish	White, Structure
Gross weight (g)	13150.0
Delivered lumens (lm)	2317

110

20

Efficacy (Im/W)

Glare rating

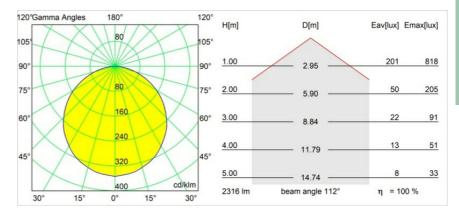


TM30 & CRI diagram



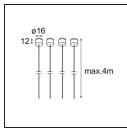


Light distribution & beam diagram

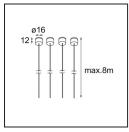




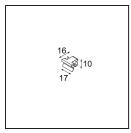
Installation Accessories



11061032 Suspension 4000 Geometry 672x672/672x1288 (4) Black Structure **11061009** Suspension 4000 Geometry 672x672/672x1288 (4) White Structure



11061132 Suspension 8000 Geometry 672x672/672x1288 (4) Black Structure **11061109** Suspension 8000 Geometry 672x672/672x1288 (4) White Structure



13750000 Connection Mechanical Geometry

Choose a required accessory